

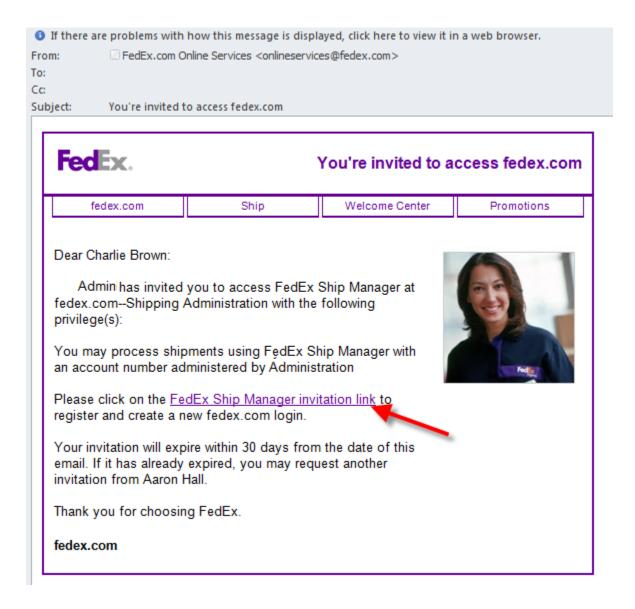
FedEx Ship Manager Overview

Invitation

© Copyright 2014 Federal Express Corporation. All rights reserved. No portion of this document may be copied, displayed, reproduced, or used without the express written consent of Federal Express

Receiving Invitation (What to expect)

Once your Shipping Administrator initiates your invitation, you will receive the following email. To create your FedEx.com User ID and Password, click the link in the email to complete the registration process.



FedEx.

fedex.com Login Registration

1 Contact Info	(2) Account Info (3) Confirmation		•
* Required fields a	re in bold.		Important Information
Login Information			Password cannot contain your
User ID must be at	least 6 characters.		full Company Name or Email Address
* Create a User ID			Password help
	Use at least 6 characters.		Why do I need to sign up?
* Create a Password			Login Help
	Password must use at least 8 characters and cont ter and one numeric character.	ain one upper case letter, one lower case	Login Holp
* Re-enter Password			
Your Secret Quest	ion		
This question is an forget your passwor	extra security measure used to access your profile d.	or to confirm your identity in case you	
* Secret		-	
Question			
* Secret Answer			
Contact Informat	on	L3	
* First Name	Initial		
* Last Name			
	Please enter your company name (if applicable) a	nd address to facilitate package pickup.	
Company	GOV		
* Country	U.S.A.		
* ZIP/Postal	Required for some countries		
* Address 1			
Address 2			
* City			
*			
State/Province	Required for US, Canada, and Puerto Rico		
* Email			
* Re-enter e-mail			
* Phone #	Fax #		
Torms and Cand	tions		
Terms and Cond	tood and agree to be bound by the following. I also		
intends to use my • fedex.com Terms	information.		
Privacy Policy			
		I Do Not Accept I Accept >>	
	_	**Please complete all required fields above	

dex.com Login R	egistration	
) Contact Info	 Account info 	3 Confirmation
	e! Thank you for registering for Shipping stration shortly. You can use your fedex	Administration on fedex.com. You will rece .com login to access any of our online serv
	stration shortly. You can use your fedex	
n email confirming your regi	stration shortly. You can use your fedex	com login to access any of our online serv

Logging in

Navigate to <u>www.fedex.com/us</u> and enter in your User ID and Password created in steps above. Choose "Create a Shipment" from the drop down.



Creating a Shipping Label

In Box 2, enter the Contact Name, Company Name, Address, and Phone number for your intended recipient:

2. То	⑦ <u>Hel</u>	p⊟ <u>Hide</u>
* Country/Location	United States	•
Company	Select or enter	~
* Contact name	John Doe	~
* Address 1	1234 Main St	
Address 2		
* ZIP	44333	
* City	Akron	~
* State	Ohio	•
* Phone no.	3309999999 ext.	
Perform detailed add	ress check	
	This is a residential address.	0
	Save new recipient in address	s book

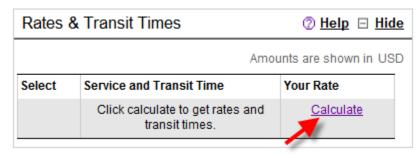
In Box 3, choose the Ship Date, Number of packages, Weight, Service Type, and Package Type:

3. Package & S	3. Package & Shipment Details ② Help		
* Ship date	10/30/2014		
* No. of packages	1 •		
* Weight ②	5 Ibs		
Declared Value ②	U.S. Dollars		
* Service type	FedEx Ground	•	
* Package type	Your Packaging	•	
Dimensions	Select	•	

If you wish to send an Email Notification, enter the appropriate email address in the "Email Notifications (optional)" box. The system will allow up to 4 email addresses.

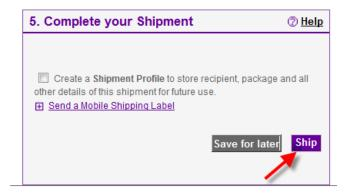
Email Notifications (optional) ② Help	
	Notification type
Sender Email	Ship
noemail@fedex.com	Tendered
English •	Exception
	Delivery
Recipient Email	Ship
	Tendered
English -	Exception
	Delivery
Add additional recipients	-
Other 1 Email	Ship
	Tendered
English 🔻	Exception
	Delivery
Other 2 Email	Ship
	Tendered
English -	Exception
Select format: ● HTML @ <u>Add a personal message</u>	Text O Wireless

In the Rates & Transit Times box, click Calculate to display a rate quote as well as an estimate on when your package will be delivered.



Rates & Transit Times ② Help □		
Roll over your rate quote for a breakdown of costs. Amounts are shown in USD		
Select	Service and Transit Time	Your Rate
۲	FedEx Ground [®] (3 Business Days)	<u>3.51</u>
		View/Print details

In Box 5, to Finanilze your Shipment and create your Shipping Label, click the Ship button.



Your label will appear on the screen. Click the Print button to print your label. Please note, every package requires a unique tracking number. You must create a separate label for each package. This is critical to ensure your packages are delivered in a timely manner and correctly billed.



Note: When you have finished shipping for the day, click the "FedEx Ground End of Day Close/Print Manifest" Button (blue arrow above). This is also available through the Ship History tab "End of day close" button.

Additional Support

FedEx.Com Technical Support1-877-339-2774

8am-11pm M-F; 8am-8pm Sat; 10am-10pm Sun EST

FedEx.Com Interactive Help Guide: www.fedex.com/us/help-guide/

Please contact your dedicated NIH FedEx Shipping Administrator if you have any questions on initial setup, user configuration, or available FedEx Service Types for your user profile. FedEx Technical Support will not be able to assist with these questions.